



Don't compromise, go composite

We don't believe in compromising on quality. We've brought together materials to give you the very best in strength, easy maintenance, security, and weather resistance. Oh – and great looks as well.

Behind that rather scientific-sounding name, you'll find the latest technology and design in doors. When you're indoors you'll enjoy loads of style, strength and security. Our composite door is thick – but it's also very smart. In fact it's 44mm thick (compare that to conventional PVC panel doors at 28mm). Its powerful too, its super-strong structural frame and up-to-the-minute hardware makes our composite door even more secure. Its glass reinforced plastic finish means you'll be secure in all weathers and enjoying great looks for years to come.



Contents







page 8



page 12



page 16



page 18



page 22



page 23



page 26



page 28



page 30



page 31



page 34



page 38



page 40



page 41



page 44



page 46



page 48



page 50



page 51



page 52



page 56



page 58



page 60





The Contemporary Range

A front door speaks volumes about a property. Now you can make even more of a statement with our range of contemporary furniture suites that can transform your door into a real property feature.

Choose from the **Long Bar** suite, the ultra-modern **Square** suite, the elegant **Bow Handle** suite, our **Handleless** option, or the timeless **Classic** suite.

These hardware choices are undeniably elegant, but also incredibly hard wearing. Crafted from stainless steel, they will endure the demands of the British weather and everyday use season after season.

See Page 64 for the full contemporary furniture guide.







Unless you choose handles on both sides (available on Long Bar, Square Bar and Bow handles) your contemporary range door will feature a pull escutcheon on the inside.





4 panel 2 square









Door Colours















Classic (no pattern required)

Finesse (no pattern required)

Zinc Art Abstract (no pattern required)














Zinc Art Elegance (no pattern required)

Flair (no pattern required)

Art Clarity
Brass or Zinc
(no pattern required)





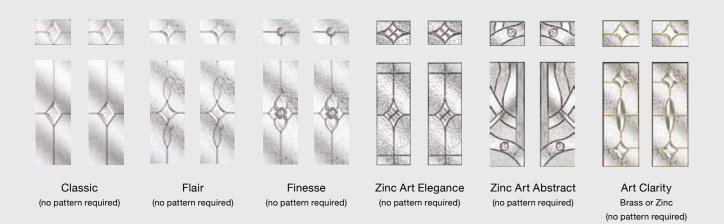
2 panel 4 square





Door Colours










Satin Glass

Due to popular demand, we've added Satin Glass to our 'pattern glass' range. It's the perfect door glazing option for modern and contemporary properties.



3 diamond





Door Colours



Glass Patterns













2 panel 2 square









Door Colours






Blue, Green or Red



Mackintosh Rose



English Rose



Fleur




Crystal Diamond (only on Stippolyte)



Murano Black, Blue, Green or Red



Crystal Bohemia



Crystal Harmony Blue, Green, Red or Frost (no pattern required)



Finesse



Classic (no pattern required)



Flair (no pattern required)



Zinc Art Elegance (no pattern required)



Zinc Art Abstract (no pattern required)



Art Clarity Brass or Zinc (no pattern required)



Circle









Door Colours





Classic (no pattern required)



Flair (no pattern required)



Finesse (no pattern required)



Murano Blue, Green, Red or Black



Crystal Harmony Blue, Green, Red or Frost



Zinc Art Elegance (no pattern required)



Zinc Art Abstract (no pattern required)



Art Clarity
Brass or Zinc
(no pattern required)



Crystal Bohemia Blue, Green, Red or Frost



Mackintosh Rose



Fleur



English Rose



Crystal Tulip Arch (only on Stippolyte)





Planet friendly

Door-Stop doors were the first ever to be certified with an energy rating, and a bespoke energy certificate is issued with every door we make. Whilst the requirement in the UK is to be G rated or better,* any door we make can be configured to achieve a rating between A++ and D. The energy saving you feel can be enhanced further with the thermal glass upgrade option.

GRP - the longest product lifespan

Door Type	Expected Life	Maintenance
Softwood Door	25 Years	Paint, 5 Years
Hardwood Door	35 Years	Paint, 5 Years
Steel Composite Door	30 Years	Wipe Clean
PVC Composite Door	25 Years	Wipe Clean
GRP Composite Door	35 Years	Wipe Clean
PVC Panel Door	20 Years	Wipe Clean



Yale TS007 3-star security

Yale's Superior cylinder and Stainless Steel handle combination is accredited with the coveted TS007 3-star BSI Kitemark - the most secure available for composite doors and locks.

The TS007 1-star cylinder and can be combined with the TS007 2-star armoured Platinum handle, giving the door/lock combination the 3-star standard. The cylinder is anti-bump, drill, pick, tamper, torque and force resistant. It will withstand attempts to saw, wrench, corrode or even burn it out.

























2 panel 2 arch










Door Colours





3 Drop Diamond Blue, Green or Red



Crystal Harmony



English Rose



Finesse Blue, Green, Red or Frost (no pattern required)



Mackintosh Rose



Classic (no pattern required)



Fleur



Flair (no pattern required)



Crystal Diamond (only on Stippolyte)



Zinc Art Elegance (no pattern required)



Murano Black, Blue, Green or Red



Zinc Art Abstract (no pattern required)



Crystal Bohemia



Art Clarity Brass or Zinc (no pattern required)

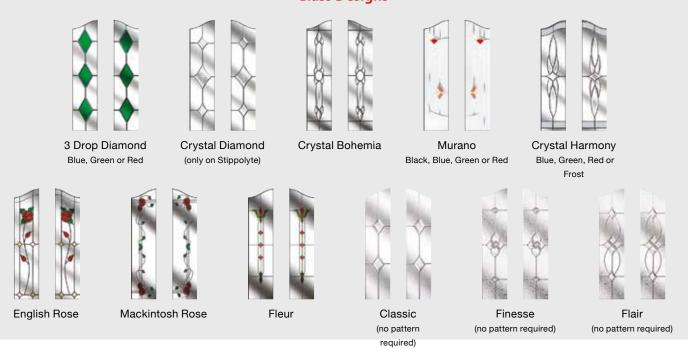
2 panel 2 angle





Door Colours









4 panel sunburst







Door Colours



Glass Patterns





3 square









Door Colours











Finesse (no pattern required)







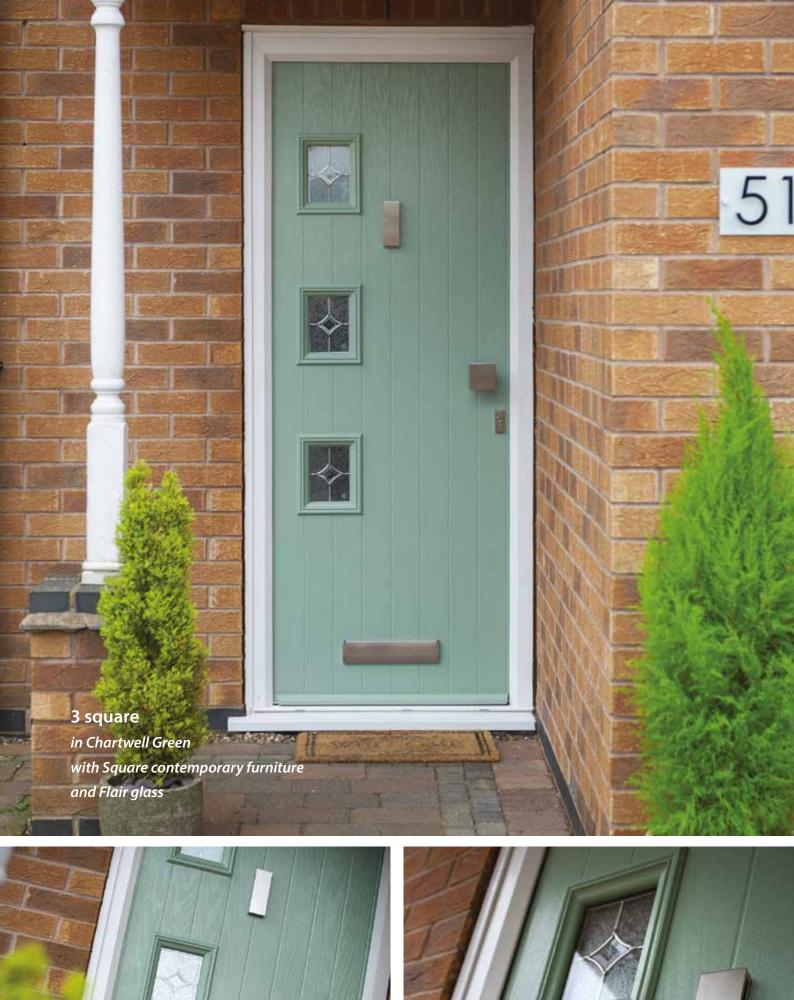
Zinc Art Elegance (no pattern required)







Zinc Art Abstract (no pattern required)





1 square





Door Colours



Glass Patterns



Cottage halfglaze









Door Colours





2x3 Drop Diamond Blue, Green, Red



Crystal Diamond (only on Stippolyte)



Crystal Harmony Blue, Green, Red or Frost



Mackintosh Rose



Fleur



English Rose



Crystal Bohemia Blue, Green, Red or Frost



Murano Blue, Green, Red or Black



Brass Art Clarity (no pattern required)



Zinc Art Elegance (no pattern required)



Zinc Art Abstract (no pattern required)





4 square



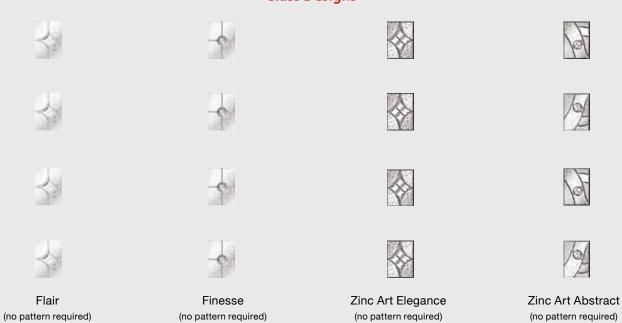






Door Colours









In the unlikely event that you're burgled and the intruder gains entry by snapping the Ultion cylinder you'll get a £1000 compensation and the door repaired or replaced.

Key Control ties the unique encrypted code stamped on your key to your email address so only you can authorise extra keys. Activate key control and your guarantee together for free at www.door-stop-doors.co.uk.



We'll pay you
£1000

if a burglar snaps your Ultion lock and breaks in

Valid for 10 YEARS







Police certified

If anyone knows about security, it's the Police. Our Secured by Design option meets their national standard for safer homes. It's not only Police-approved - it's recognised by many insurance companies. So as well as enjoying an added sense of safety, you could get a discount on your home insurance cover, too.

Secured by Design

SBD

Official Police Security Initiative

2 panel 2 square 1 arch









Door Colours





Crystal Tulip Arch
(only on Stippolyte)



Crystal Diamond (only on Stippolyte)



Classic (no pattern required)



Finesse (no pattern required)



Flair (no pattern required)



Black, Blue, Green or Red




Zinc Art Elegance (no pattern required)



Zinc Art Abstract (no pattern required)



Art Clarity
Brass or Zinc
(no pattern required)



Colour coding

The weather bar that sits at the bottom of the door works hard to keep water outside. Door-Stop's colour coded range of weather bars are fitted to every door, and seamlessly blend into the appearance of your new door.

4 panel





Door Colours



6 panel






Door Colours







Don't replace - reglaze

With our patented reglazable cassette system, changing the glass does not mean replacing the door - for whatever reason. We've made it easy to reglaze without any impact on the door or the cassette. In the event of the unexpected, or the glass units simply break down and go misty. So no drama, no fuss and no brand new door required.

Our cassette is also colour injection moulded to match your door – and fully accredited to tough BS:EN 6375 and PAS24 security standards

Mid 3 square









Door Colours


















Twin side









Door Colours





















Crystal Diamond (only on Stippolyte)



Murano Black, Blue, Green, Red





Zinc Art Elegance (no pattern required)





Classic (no pattern



Finesse (no pattern



Flair (no pattern required)



Zinc Art Abstract (no pattern



Art Clarity Brass or Zinc (no pattern required)



4 panel 1 arch









Door Colours





Classic (no pattern required)



Flair (no pattern required)



Finesse (no pattern required)



Murano Blue, Green, Red or Black



Crystal Harmony Blue, Green, Red or Frost



Zinc Art Elegance (no pattern required)



Zinc Art Abstract (no pattern required)



Art Clarity
Brass or Zinc
(no pattern required)



Crystal Bohemia Blue, Green, Red or Frost



Mackintosh Rose



Fleur



English Rose



Crystal Tulip Arch (only on Stippolyte)



Ultion. Every body approves.

It's no secret that burglars can open doors locked with normal cylinder locks in seconds. Ultion's trademark Lockdown Mode activates a hidden lock when it detects an attack.

That's why Ultion is accredited with not only TS007 3 star (grade 6) from BSI, Sold Secure Diamond from the Master Locksmith Association and Secured by Design from the Police.



Approved by locksmiths



Approved by the Police



Approved by British Standards

Cottage





Door Colours



2 panel sunburst





Only Available in White



2 panel 1 square










Door Colours





2x3 Drop Diamond Blue, Green, Red



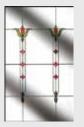
Crystal Diamond (only on Stippolyte)



Crystal Harmony Blue, Green, Red or Frost



Mackintosh Rose



Fleur



English Rose



Crystal Bohemia Blue, Green, Red or Frost



Murano Blue, Green, Red or Black



Brass Art Clarity (no pattern required)



Zinc Art Elegance (no pattern required)



Zinc Art Abstract (no pattern required)



Hurricane tested

The average rainfall in the UK is between 700mm a year in East Anglia and 3,000mm a year in the Scottish Highlands.* So we've designed our doors to be fully protected against extreme weather conditions.

Door-Stop doors are tested in a pressurized chamber to simulate gusting winds starting at 63 miles an hour and up to 80 miles an hour - that's stronger than a hurricane. Then they are tested further by spraying two litres of water every minute directly at the door in their test chamber - that's a serious amount of rain. So even when it's cats and dogs out there, your door will keep you snug and dry.

WATERTIGHTNESS

Tested in accordance with BSEN 1027


AIR PERMEABILITY

Tested in accordance with BSEN 1026

WIND RESISTANCE

Tested in accordance with **BSEN 12211**

*Meteorological Office Statistics 53





2 panel 1 grill





Door Colours



Glass Patterns





Solid grids

The Door-Stop 2 panel 1 grid door design can feature a glazed unit with a solid internal grid. So when your eye glances across the glazed panel you don't see the inside of a glazing cassette, you see the effect that you would get if the door had 9 separate pieces of glass.

Diamond







Door Colours



Glass Patterns







GU Slam Lock

All Door-Stop doors fitted with contemporary hardware are supplied with the GU 'Slam Lock'. This lock features bolts (see above) rather than hooks, that engage the moment the door is closed.

To lock the door from the inside the user turns the key or, if it's been fitted, the thumbturn. From the outside the door can only be opened with a key.

See **Page 64** for a full contemporary furniture guide.

2 panel 1 arch









Door Colours





Crystal Harmony Blue, Green, Red or Frost



Crystal Bohemia Blue, Green, Red or Frost



Crystal Eternity (only on Stippolyte)



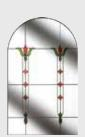
Murano Blue, Green, Red or Black



Mackintosh Rose



Brass Art Clairty (no pattern required)



Fleur



Zinc Art Elegance (no pattern required)



English Rose



Zinc Art Abstract (no pattern required)

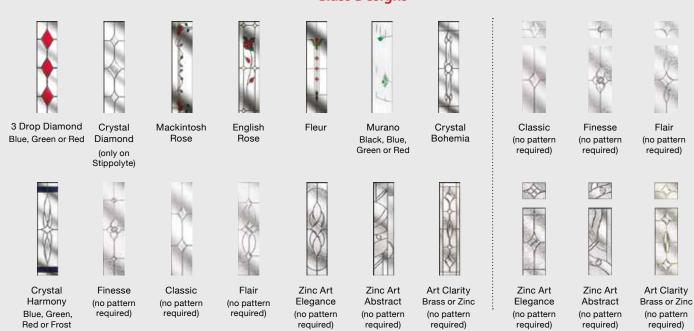


Sidepanels



Door Colours







Contemporary Furniture Guide

Long Bar



Long Bar Handle (offset)



Pull Escutcheon

OR same handle inside



Ingot Knocker

Bar

Knocker

Bow Handle



Long Bow Short Bow Handle Handle



Pull Escutcheon

OR same handle inside



Ingot Knocker

:



ot Bar : ker Knocker :

Classic



Central Knob



Pull Escutcheon inside



Ingot Knocker

Square



Square Bar Handle (offset)



Pull Escutcheon inside



Square Knocker

Handleless



Pull Escutcheon



Pull Escutcheon inside



Ingot Knocker

Availability by Door Style

	II A	B	II	D	E	F	ÎÎ	(1)		0			P	P3
Long Bar				1				1	1	1			1	1
Bow Handle	1	✓	✓	/	/	✓	✓	1	✓	✓	1	1	/	1
Square													1	1
Classic	1	1	1	1	1	1	1	1	✓	✓	1	1	1	
Square Bar				1				1	1	1			1	1

	0	R	5	ii	I U	V	w	W 4	W4H	×	ď	1	Z	
Long Bar	1	1	1		1		1		1			1		1
Bow Handle	1	1	/	/	1	/	/		/	/		/		✓
Square		1	1		1		1		1	1		1		1
Classic	1	1		1	1	✓		✓	1	1	1	1		
Square Bar	1	1	1		1		1		1			1		1

Glass Patterns / Backing glass



Taffeta™

Satin

 $Contora^{\text{\tiny TM}}$

Warwick™

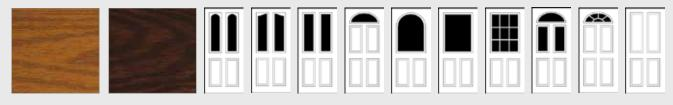
 $Pelerine^{\text{TM}}$

Colour Guide

Door Colours



Colour both sides



Available in Oak and Darkwood in the above styles up to 958mm wide

Frame Colours





Edged detail

Every sightline of a Door-Stop door is considered. Even for the edge that spends nearly all of its life concealed. On the hinge edge of every door we apply a grained trim, and then we countersink the hinges to make a perfect flush finish.

Beware imposters

There are many unique features on a Genuine Door-Stop door that you won't find elsewhere. With all the unique features we offer, it's important to know that you've got the real thing. All of Door-Stop doors carry an official stamp on the hinge edge near the bottom of the door.

